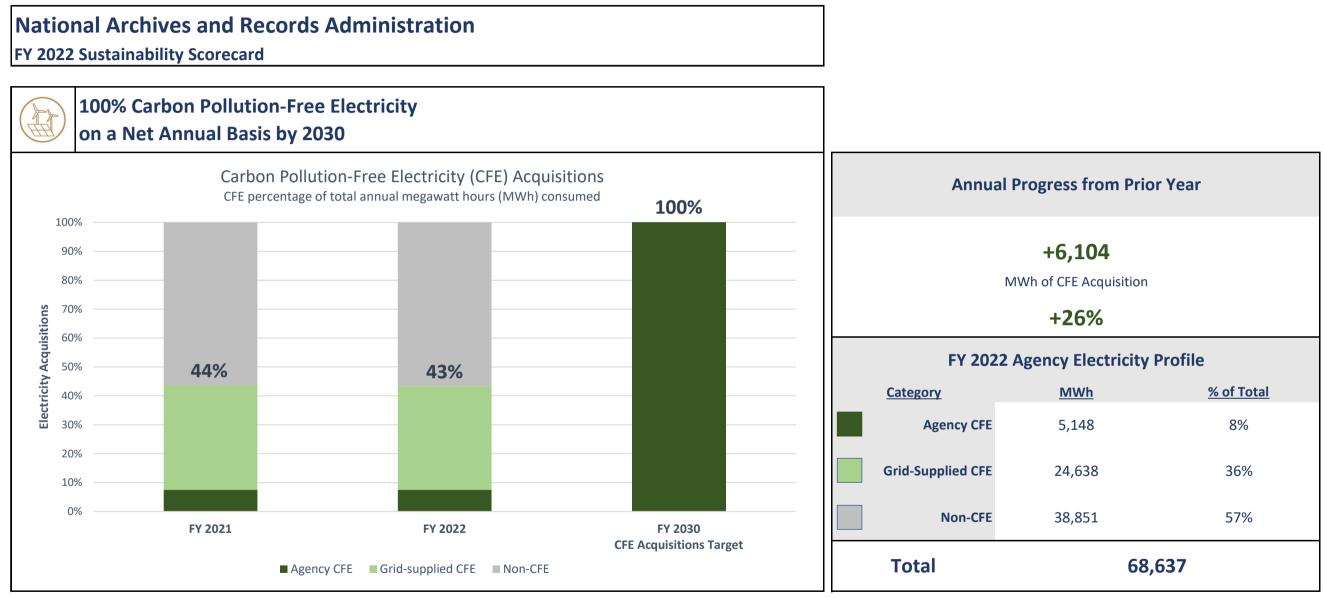
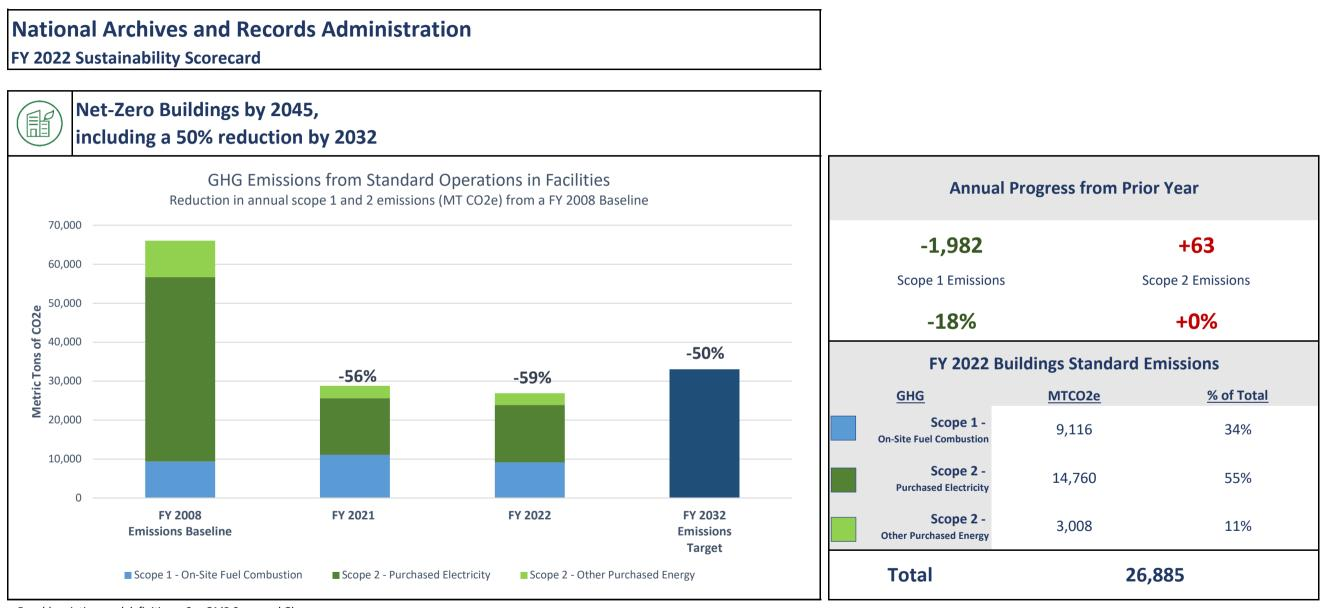
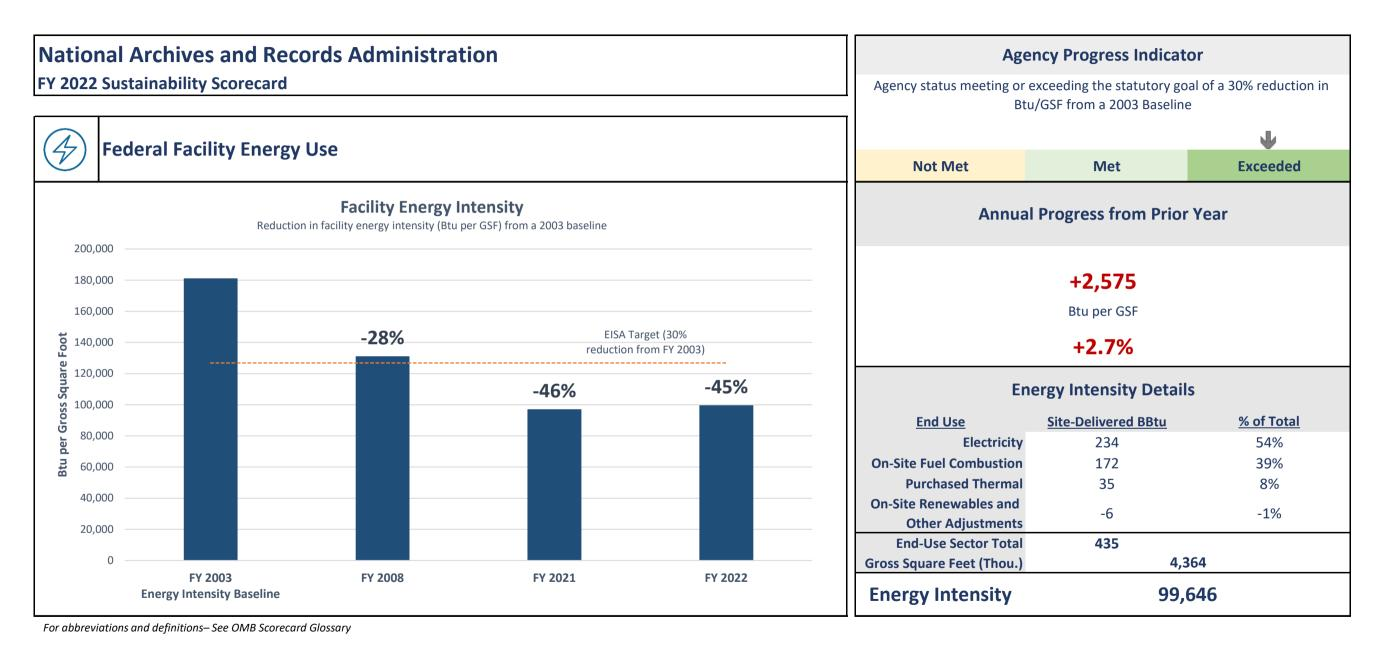
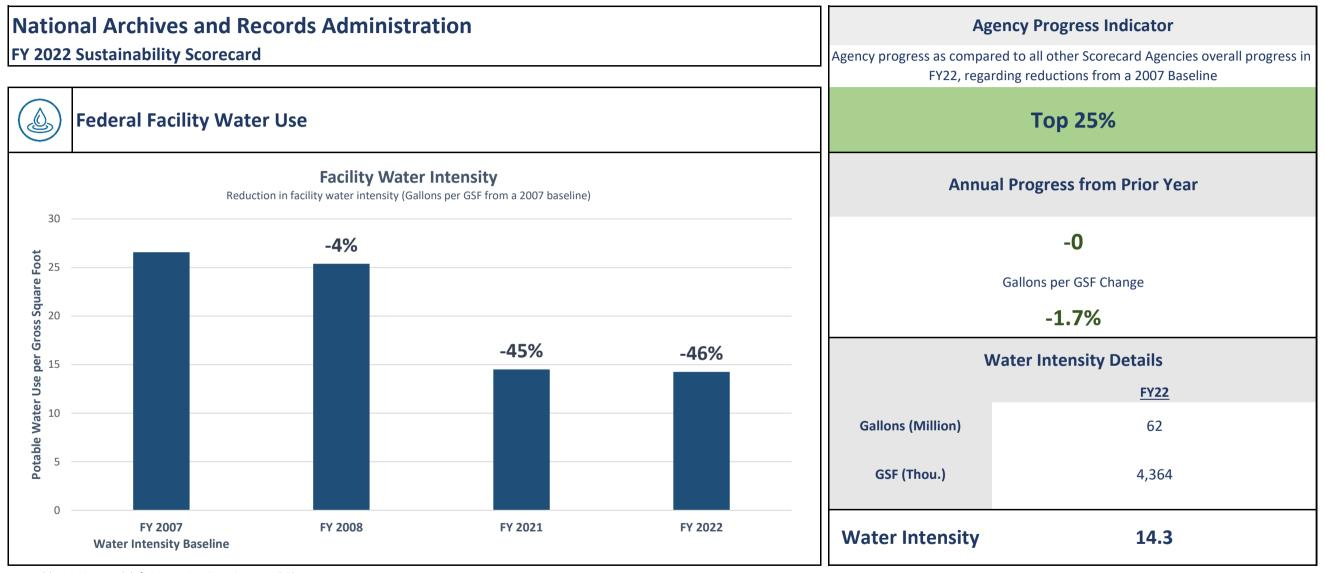
National Archives and Records Administration				Agency	Agency Progress Indicator			
Y 2022 Susta	inability Scorecard			Agency progress as compared to FY22 towards	all other Scorecard the 2030 GHG reduc			
Net-Zero Emissions Operations by 2050, Including a 65% reduction by 2030				Top 25%				
		ns From Standard Operat and 2 emissions (MT CO2e) from		Annual Pr	ogress from Prie	or Year		
70,000 —	_			-1,953		+63		
60,000 —				Scope 1 Emissions	9	Scope 2 Emissions		
50,000				-18%		+0%		
CO2					FY 2022 Standard Operations Emissions			
40,000 —		-57%	-59%	Scope and Category	MTCO2e	<u>% of Total</u>		
Metric Tons of CO2e 000000			3370	Scope 1 - Covered Fleets	43	0%		
≥ 20,000 —				Scope 1 - Other	0	0%		
10,000				Scope 1 - Facilities	9,116	34%		
	FY 2008	EV 2021	FY 2022	Scope 2 - Facilities	17,769	66%		
	Emissions Baseline	FY 2021 Covered Fleets Scope 1 - Other	Scope 2 - Facilities	Total	26	,927		

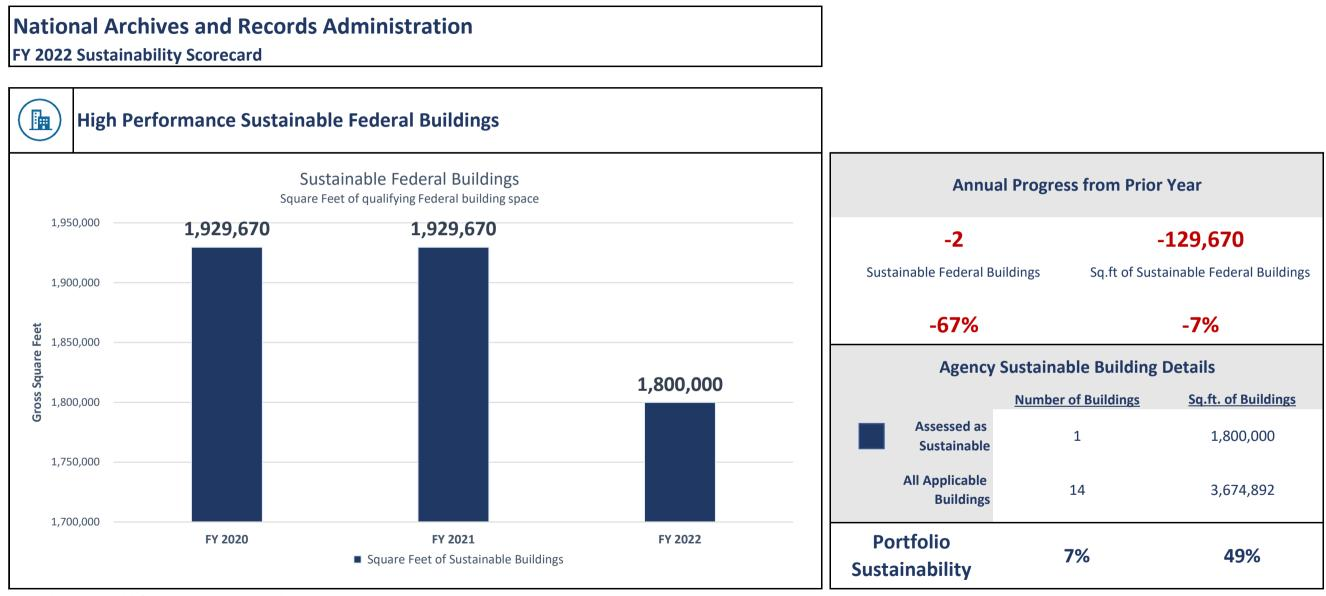


National Archives and Records Administration FY 2022 Sustainability Scorecard 100% Zero-Emission Vehicle Acquisitions by 2035 Zero Emission Vehicles Acquisitions **Annual Progress from Prior Year** ZEVs as percentage of annual light-duty vehicle (LDV) orders 100% +0 +0 100% LD-ZEV Acquisitions Charging Ports 90% +0% +0% 80% **Covered Fleet Inventory** 70% Vechicle Acquisitions FY 21 FY 22 Category 60% 0 **Light Duty ZEV** 0 50% **Light Duty ICE** 32 29 40% 32 29 **Total** 30% **Charging Port Inventory** 20% FY 21 Category FY 22 0 0 AC Level 1 10% 0% 0% AC Level 2 0 0 0% 0 0 **DC Fast Charging** FY 2021 FY 2022 FY 2027 **LD-ZEV Acquisitions Baseline LD-ZEV Acquisition Target** 0 0 Total **LD-ZEV Acquisitions**









	Federal Facility	Efficiency Investments					
		Investment in Energy Effici	ency and Renewable En	ergy	A	nnual Progress	
	51					tments completed by So over the last 4 years	na
	51				Percent of covered facilities e	valuated for efficiency opportunities	77%
ves					Agency Fac	ility Investments in	ECMs
rs of	60				Type of Investment	<u>Thou. \$</u>	<u>% of investment</u>
Dolla	50				Direct Obligations	\$0	
ç	60				ESPC	\$0	
,					UESC	έQ	
\$	FY 2019	FY 2020	FY 2021	FY 2022	UESC	\$0	

OMB Scorecard Glossary				
	Abbreviations			Progress Indicators
Btu = British thermal units	EVSE = electric vehicle supply equipment	LDV = Light Duty Vehicle		Тор 25%
CFE = Carbon Pollution Free Electricity	(e.g. Charging Ports)	MTCO2e = Metric Tons of Carbon Dioxide		
ECM = efficiency/conservation measure	GHG = greenhouse gas	Equivalent		
ESPC = Energy Savings Performance	GSF = Gross square foot (or feet)	N/A = data not available	Upper Quartile or 75th percentile relative to other Scorecard Agencies	
Contracts	ICE = Internal Combustion Engine	UESC = Utility Energy Service Contracts		opper quartie of 75th percentile relative to other Scorecard Agencies
	KWh = Kilowatt hours	ZEV = Zero Emissions Vehicles		

	Terminology				
ΤΟΡΙϹ	DATA SOURCE and TERMINOLOGY DEFINITIONS				
	Source: Agency greenhouse gas emission are calculated from the agency submitted Annual Energy Management Data Reports. Details and background data can be found on FEMP's Comprehensive Annual Energy Data and Sustainability Performance data site.				
	• Standard Operations: Any emissions from operations not designated, under section 602 of E.O. 14057, as exempted and reported as non-standard operations. Non-Standard Operations are vehicles, vessels, aircraft and other equipment used by Federal Government agencies in combat support, combat service support, tactical or relief operations, training for such operations, law enforcement, emergency response, or spaceflight (including associated ground-support equipment). Non-Standard operations also includes generation of electric power produced and sold commercially to other parties.				
NET-ZERO EMISSIONS	• Scope 1 (Covered Fleets): Emissions from standard operations from the agency's fleet of passenger fleet vehicles.				
OPERATIONS	• Scope 1 (Other): Emissions from fluorinated gases and other fugitive emissions, on-site wastewater treatment, on-site landfills and municipal solid waste facilities, manufacturing and industrial processes, and from non-passenger fleet vehicles, aircraft, ships, and mobility equipment reported as standard operations.				
	• Scope 1 (Facilities): Emission from standard operations of on-site fuel consumption at federal facilities, including natural gas, fuel oil, LPG/propane, coal and any other fossil fuel.				
	 Scope 2 (Facilities): Emissions from standard operations of any purchased electricity, purchased biomass energy, purchased steam and hot water, purchased chilled water, purchased energy from combined heat/power plants, and renewable energy purchases. 				
	See <u>E.O. 14057 Implementing Instructions</u> for Federal Agencies for more details on definitions. Source: Agency electric energy consumption is submitted to DOE-FEMP through Annual Energy Management Data Report. Details and background data can be found on FEMP's <u>Comprehensive Annual Energy Data and Sustainability Performance</u> data site.				
CARBON POLLUTION-FREE	• Agency CFE: Includes electricity generated at a Federal facility, electricity purchased from a qualifying CFE generation source with the associated energy attribute certificates (EACs) and Purchased or unbundled EAC.				
ELECTRICITY	 Grid-supplied CFE: CFE delivered as part of default electricity service or the electricity grid mix from a utility or electric service provider. Non-CFE: Electricity from non-carbon pollution free electricity sources. 				
	See <u>E.O. 14057 Implementing Instructions for Federal Agencies</u> for more details on definitions.				

Terminology and Progress Indicators				
ΤΟΡΙϹ	DATA SOURCE and TERMINOLOGY DEFINITIONS			
	Source: Agency fleet inventory and EVSE installation data was reported in the Federal Automotive Statistical Tool (FAST). Acquisition (vehicle order) data was provided by GSA.			
	• Light Duty: A vehicle weighing 8,500 pounds gross vehicle weight rating or less, certified for use on all public roads and highways. (Sec. VII of M-22-06)			
ZERO-EMISSION VEHICLE ACQUISITIONS	 Vehicle Acquisition: The placement of an order for a vehicle, recognizing fulfillment and timing of delivery is not within an agency's control. Vehicle Inventory: Vehicles in agency operation as of September 30 of the fiscal year as reported in FAST. Charging Port: Electric vehicle supply equipment connector in agency operation as of September 30 of the fiscal year as reported in FAST. A charging station may have multiple ports. 			
	See E.O. 14057 Implementing Instructions for Federal Agencies for more details on definitions.			
NET-ZERO	Source: Agency facility greenhouse gas emission are calculated from the agency submitted Annual Energy Management Data Reports. Details and background data can be found on FEMP's Comprehensive Annual Energy Data and Sustainability Performance data site.			
EMISSIONS BUILDINGS	• Scope 2 - Other Purchased Energy: Emissions from standard operations from any purchased biomass energy, purchased steam and hot water, purchased chilled water, purchased energy from combined heat/power plants, and renewable energy purchases.			
	See <u>E.O. 14057 Implementing Instructions for Federal Agencies</u> for more details on definitions.			
FACILITY ENERGY	Source: Agency facility energy use is submitted to DOE-FEMP through Annual Energy and Water Use Reports. Details and background data can be found on FEMP's <u>Comprehensive Annual</u> Energy Data and Sustainability Performance data site.			
EFFICIENCY	Purchased Thermal Energy: Include energy from purchased steam and hot water and purchased chilled water.			
	• Purchased Renewables and Adjustments: Includes renewable energy purchases but not on-site RE, subtracts source-energy-saving project credit, weather normalization credit, and project savings in Excluded buildings credit).			
FACILITY WATER	Source: Agency facility water use is submitted to DOE-FEMP through Annual Energy Data Reports. Details and background data can be found on FEMP's Comprehensive Annual Energy Data			
EFFICIENCY	and Sustainability Performance data site.			
	Source: Agency sustainable building inventory is reported through GSA's Federal Real Property Profile Management System. Details and background data can be found in the Federal Real			
HIGH PERFORMANCE	Property Public Data Set (FRPP).			
SUSTAINABLE	 Assessed as Sustainable: Any building which meets the criteria as laid out in the CEQ Guiding Principles for Sustainable Federal Buildings and Associated Instructions. 			
BUILDINGS	• Applicable Buildings: All sustainable buildings and all federal buildings over 25,000 sq.ft. which met the criteria as detailed in Section 32 of the GSA 2022 Guidance for Real Property Inventory Reporting.			
FACILITY EFFICIENCY MEASURES/ INVESTMENT	Source: Agency facility efficiency investments are submitted to DOE-FEMP through Annual Energy Data Reports. Details and background data can be found on FEMP's <u>Comprehensive</u> Annual Energy Data and Sustainability Performance data site.			