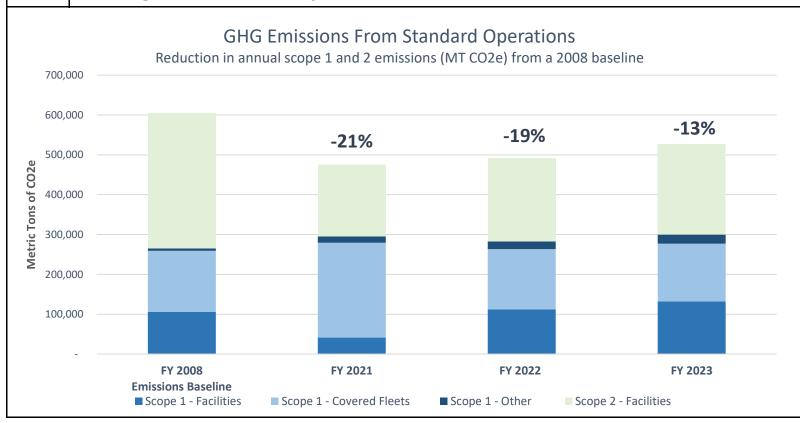
FY 2023 Sustainability Scorecard



# Net-Zero Emissions Operations by 2050, Including a 65% reduction by 2030

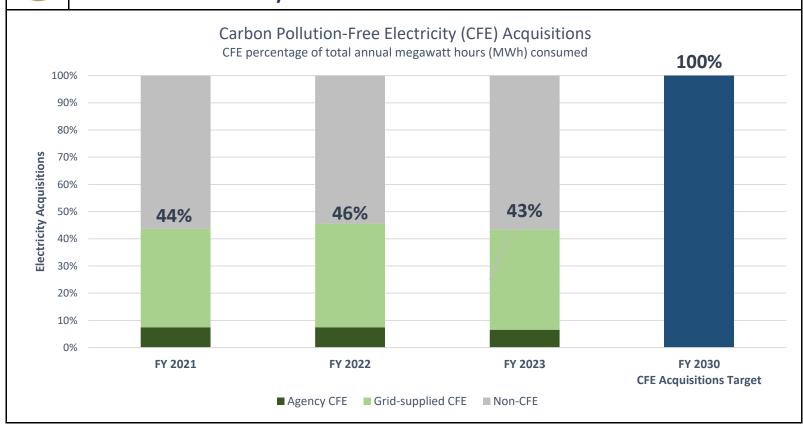


| Annual Progress from Prior Year       |                   |            |
|---------------------------------------|-------------------|------------|
| +16,855                               | +18,338           |            |
| Scope 1 Emissions                     | Scope 2 Emissions |            |
| +6%                                   | +9%               |            |
| FY 2023 Standard Operations Emissions |                   |            |
| Scope and Category                    | MTCO2e            | % of Total |
| Scope 1 - Covered Fleets              | 144,972           | 28%        |
| Scope 1 - Other                       | 22,500            | 4%         |
| Scope 1 - Facilities                  | 132,219           | 25%        |
| Scope 2 - Facilities                  | 226,790           | 43%        |
| Total                                 | tal 526,481       |            |

FY 2023 Sustainability Scorecard



## 100% Carbon Pollution-Free Electricity on a Net Annual Basis by 2030

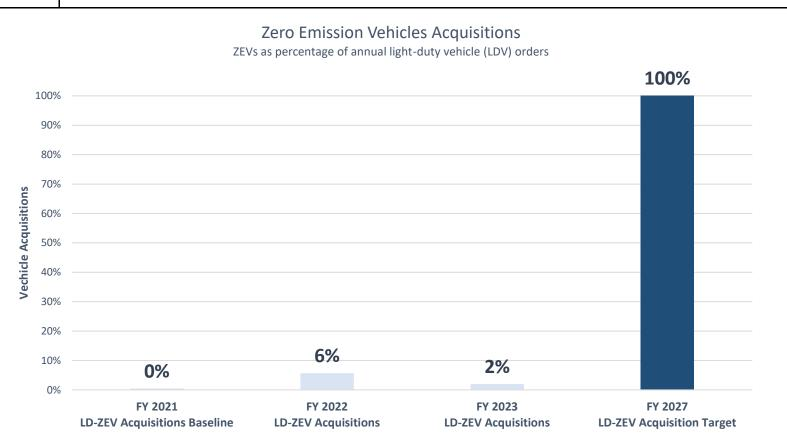


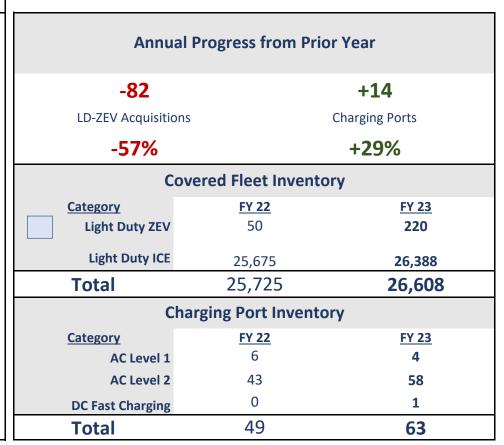


### Department of Agriculture FY 2023 Sustainability Scorecard



#### 100% Zero-Emission Vehicle Acquisitions by 2035

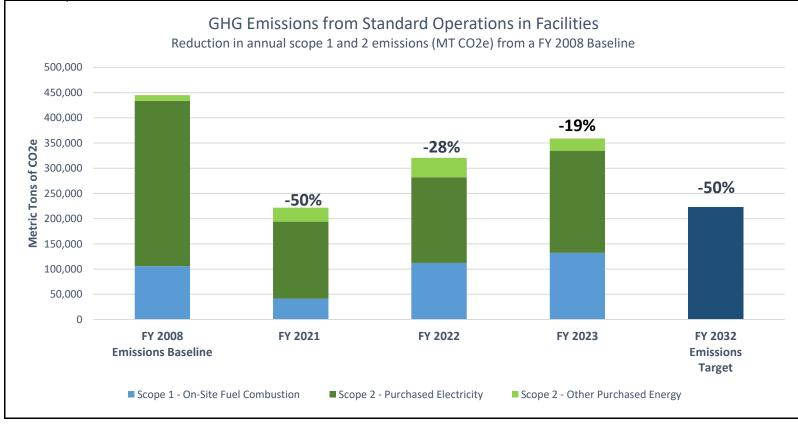




FY 2023 Sustainability Scorecard



# Net-Zero Buildings by 2045, including a 50% reduction by 2032

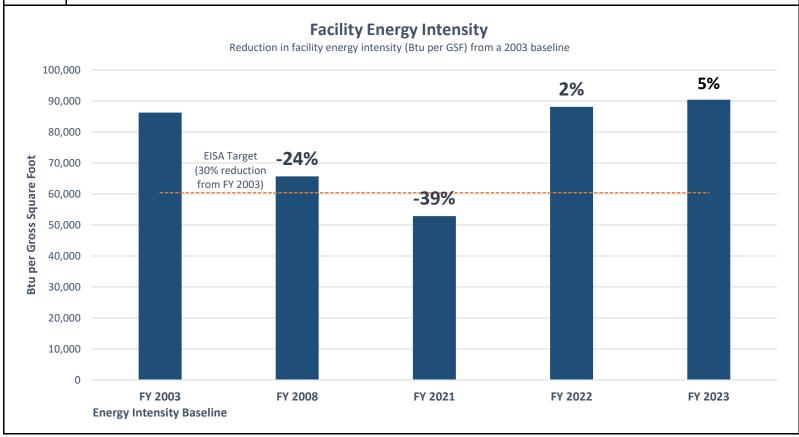


| Annual Progress from Prior Year      |                      |         |
|--------------------------------------|----------------------|---------|
| +20,125                              |                      | +18,338 |
| Scope 1 Emission                     | ns Scope 2 Emissions |         |
| +18%                                 | +9%                  |         |
| FY 2023 Buildings Standard Emissions |                      |         |
| <u>GHG</u>                           | MTCO2e % of Total    |         |
| Scope 1 - On-Site Fuel Combustion    | 132,219              | 37%     |
| Scope 2 - Purchased Electricity      | 202,567              | 56%     |
| Scope 2 -<br>Other Purchased Energy  | 24,223               | 7%      |
| Total                                | 359,009              |         |

FY 2023 Sustainability Scorecard



#### Federal Facility Energy Use



#### **Annual Progress from Prior Year**

+2,289

Btu per GSF

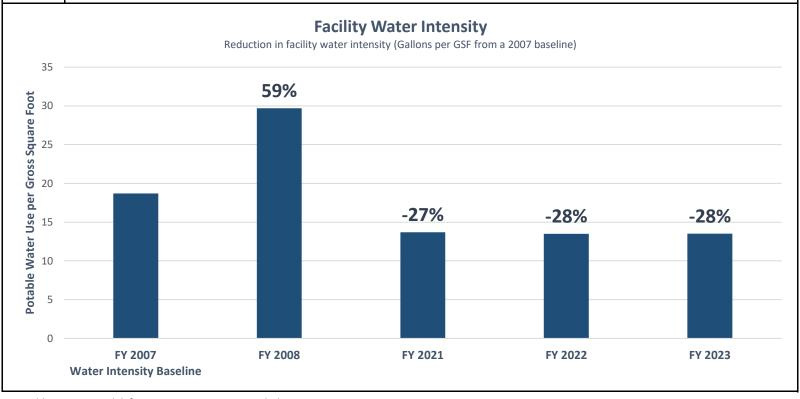
+2.6%

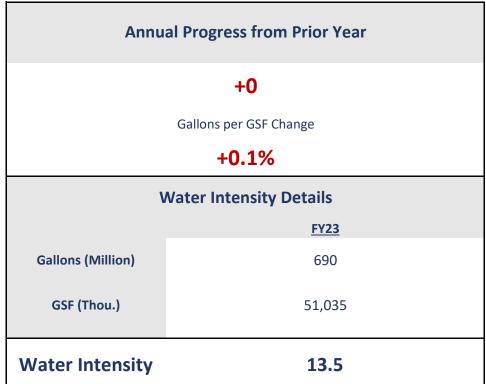
| Energy Intensity Details                    |                     |            |
|---|---------------------|------------|
| End Use                                     | Site-Delivered BBtu | % of Total |
| Electricity                                 | 1,910               | 41%        |
| On-Site Fuel Combustion                     | 2,425               | 52%        |
| Purchased Thermal                           | 329                 | 7%         |
| On-Site Renewables and<br>Other Adjustments | -20                 | 0%         |
| <b>End-Use Sector Total</b>                 | 4,645               |            |
| <b>Gross Square Feet (Thou.)</b>            | 51,368              |            |
| <b>Energy Intensity</b>                     | 90,416              |            |

FY 2023 Sustainability Scorecard



#### **Federal Facility Water Use**

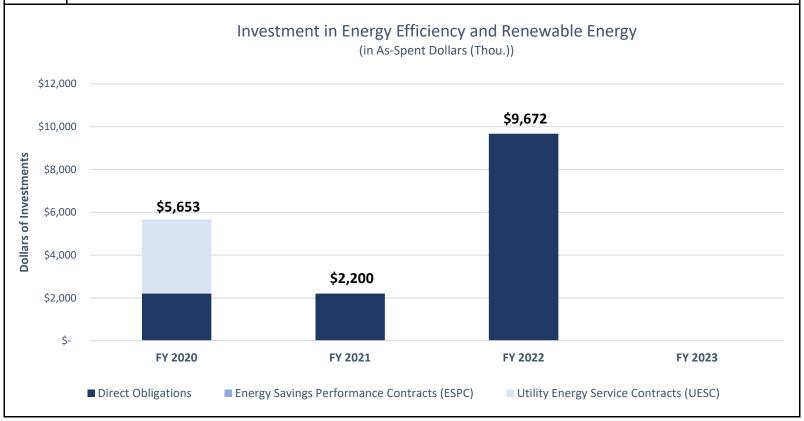




FY 2023 Sustainability Scorecard



#### **Federal Facility Efficiency Investments**



|                                     | Annual Progress   |                 |
|-------------------------------------|---|-----------------|
|                                     | investments completed by<br>UESCs over the last 4 years | 20%             |
| Percent of covered facilit          | ies evaluated for efficiency opportunities              | 90%             |
| Agency Facility Investments in ECMs |   |                 |
| Type of Investment                  | Thou. \$  | % of investment |
| Direct Obligations                  | \$0   |                 |
| ESPC                                | \$0   |                 |
| UESC                                | \$0   |                 |
| Total (M\$)                         | \$0.  | .0              |

#### **OMB Scorecard Glossary**

| Abbreviations                                |  |  |
|--|--|--|
| Btu = British thermal units                  | EVSE = electric vehicle supply equipment | LDV = Light Duty Vehicle                       |
| CFE = Carbon Pollution Free Electricity      | (e.g. Charging Ports)                    | MTCO2e = Metric Tons of Carbon Dioxide         |
| <b>ECM</b> = efficiency/conservation measure | GHG = greenhouse gas                     | Equivalent                                     |
| ESPC = Energy Savings Performance            | <b>GSF</b> = Gross square foot (or feet) | N/A = data not available                       |
| Contracts                                    | ICE = Internal Combustion Engine         | <b>UESC</b> = Utility Energy Service Contracts |
|  | <b>KWh</b> = Kilowatt hours              | <b>ZEV</b> = Zero Emissions Vehicles           |

| Progress Indicators  |  |  |
|--|--|--|
| Bottom 25%   | Middle   | Top 25%  |
| Lower Quartile or 25th percentile<br>relative to other Scorecard<br>Agencies | Middle Quartiles or >25 <sup>th</sup> , but<br><75th, percentile relative to other<br>Scorecard Agencies | Upper Quartile or 75th percentile relative to other Scorecard Agencies |

| Terminology                             |   |
|---|---|
| ТОРІС                                   | DATA SOURCE and TERMINOLOGY DEFINITIONS   |
| NET-ZERO                                | Source: Agency greenhouse gas emission are calculated from the agency submitted Annual Energy Management Data Reports. Details and background data can be found on FEMP's Comprehensive Annual Energy Data and Sustainability Performance data site.  • Standard Operations: Any emissions from operations not designated, under section 602 of E.O. 14057, as exempted and reported as non-standard operations. Non-Standard Operations are vehicles, vessels, aircraft and other equipment used by Federal Government agencies in combat support, combat service support, tactical or relief operations, training for such operations, law enforcement, emergency response, or spaceflight (including associated ground-support equipment). Non-Standard operations also includes generation of electric power produced and sold commercially to other parties. |
| EMISSIONS<br>OPERATIONS                 | <ul> <li>Scope 1 (Covered Fleets): Emissions from standard operations from the agency's fleet of passenger fleet vehicles.</li> <li>Scope 1 (Other): Emissions from fluorinated gases and other fugitive emissions, on-site wastewater treatment, on-site landfills and municipal solid waste facilities, manufacturing and industrial processes, and from non-passenger fleet vehicles, aircraft, ships, and mobility equipment reported as standard operations.</li> </ul>  |
|   | <ul> <li>Scope 1 (Facilities): Emission from standard operations of on-site fuel consumption at federal facilities, including natural gas, fuel oil, LPG/propane, coal and any other fossil fuel.</li> <li>Scope 2 (Facilities): Emissions from standard operations of any purchased electricity, purchased biomass energy, purchased steam and hot water, purchased chilled water, purchased energy from combined heat/power plants, and renewable energy purchases.</li> <li>See E.O. 14057 Implementing Instructions for Federal Agencies for more details on definitions.</li> </ul>  |
| CARBON<br>POLLUTION-FREE<br>ELECTRICITY | Source: Agency electric energy consumption is submitted to DOE-FEMP through Annual Energy Management Data Report. Details and background data can be found on FEMP's Comprehensive Annual Energy Data and Sustainability Performance data site.  • Agency CFE: Includes electricity generated at a Federal facility, electricity purchased from a qualifying CFE generation source with the associated energy attribute certificates (EACs) and Purchased or unbundled EAC.  • Grid-supplied CFE: CFE delivered as part of default electricity service or the electricity grid mix from a utility or electric service provider.  • Non-CFE: Electricity from non-carbon pollution free electricity sources.  See E.O. 14057 Implementing Instructions for Federal Agencies for more details on definitions.   |

#### **OMB Scorecard Glossary**

| Terminology and Progress Indicators                                   |  |
|---|--|
| TOPIC   | DATA SOURCE and TERMINOLOGY DEFINITIONS  |
| ZERO-EMISSION<br>VEHICLE<br>ACQUISITIONS                              | Source: Agency fleet inventory and EVSE installation data was reported in the Federal Automotive Statistical Tool (FAST). Acquisition (vehicle order) data was provided by GSA.  • Light Duty: A vehicle weighing 8,500 pounds gross vehicle weight rating or less, certified for use on all public roads and highways. (Sec. VII of M-22-06)  • Vehicle Acquisition: The placement of an order for a vehicle, recognizing fulfillment and timing of delivery is not within an agency's control.  • Vehicle Inventory: Vehicles in agency operation as of September 30 of the fiscal year as reported in FAST.  • Charging Port: Electric vehicle supply equipment connector in agency operation as of September 30 of the fiscal year as reported in FAST.  A charging station may have multiple ports.  See E.O. 14057 Implementing Instructions for Federal Agencies for more details on definitions. |
| NET-ZERO<br>EMISSIONS BUILDINGS                                       | Source: Agency facility greenhouse gas emission are calculated from the agency submitted Annual Energy Management Data Reports. Details and background data can be found on FEMP's Comprehensive Annual Energy Data and Sustainability Performance data site.  • Scope 2 - Other Purchased Energy: Emissions from standard operations from any purchased biomass energy, purchased steam and hot water, purchased chilled water, purchased energy from combined heat/power plants, and renewable energy purchases.  See E.O. 14057 Implementing Instructions for Federal Agencies for more details on definitions.   |
| FACILITY ENERGY<br>EFFICIENCY   | Source: Agency facility energy use is submitted to DOE-FEMP through Annual Energy and Water Use Reports. Details and background data can be found on FEMP's Comprehensive Annual Energy Data and Sustainability Performance data site.  • Purchased Thermal Energy: Include energy from purchased steam and hot water and purchased chilled water.  • Purchased Renewables and Adjustments: Includes renewable energy purchases but not on-site RE, subtracts source-energy-saving project credit, weather normalization credit, and project savings in Excluded buildings credit).  |
| FACILITY WATER  EFFICIENCY  FACILITY EFFICIENCY  MEASURES/ INVESTMENT | Source: Agency facility water use is submitted to DOE-FEMP through Annual Energy Data Reports. Details and background data can be found on FEMP's Comprehensive Annual Energy Data and Sustainability Performance data site.  Source: Agency facility efficiency investments are submitted to DOE-FEMP through Annual Energy Data Reports. Details and background data can be found on FEMP's Comprehensive Annual Energy Data and Sustainability Performance data site.   |